

FY2017 1Q Consolidated Financial Overview (IFRS based)

CHUGAI PHARMACEUTICAL CO., LTD.
Vice President
General Manager of Finance & Accounting Dept.
Toshiaki Itagaki

April 25, 2017

Forward-Looking Statements



This presentation may include forward-looking statements pertaining to the business and prospects of Chugai Pharmaceutical Co., Ltd. (the "Company"). These statements reflect the Company's current analysis of existing information and trends. Actual results may differ from expectations based on risks and uncertainties that may affect the Company's businesses.

Note: Amounts shown in this report are rounded to the nearest 0.1 billion yen Variance and % are calculated based on the amounts shown

1Q Results Summary



- Revenues: 125.5 billion yen (+5.6, +4.7% YoY)
- Domestic sales excl. Tamiflu: decrease due to impact of HIP revision (-2.7 -3.1%)
- Overseas sales: increase of export of Alecensa and Actemra to Roche (+4.8, +23.1%)
- Royalties and other operating income: increase in milestone income (+3.0 +69.8%)

■ Cost of sales / Operating expenses (Core basis)

- Cost of sales: the ratio to sales improved due to change in product mix, etc. (-1.1% points, from 52.7% to 51.6%)
- Operating expenses: slight overall decrease mainly due to the decrease of marketing and distribution expenses (-0.7, -1.8%)

Profits

- IFRS results: operating profit 26.3 billion yen (+6.2, +30.8%) net income 18.7 billion yen (+4.0, +27.2%)
- Core results: operating profit 26.7 billion yen (+6.3 +30.9%)
 net income 18.9 billion yen (+4.0, +26.8%)
- Core EPS (JPY): 34.22 (+7.28, +27.0%)

IFRS and Core Results Jan-Mar



	IFRS results	Non-core	items	Core results	
(Billion JPY)	2017			2017	
,	Jan - Mar	Intangible assets Others Jan		Jan - Mar	(Billions of JPY)
Revenues	125.5			125.5	Non-Core items
Sales	118.1			118.1	1. Intangible assets:
Royalties and other operating income	7.3			7.3	Amortization of intangible assets +0.3 Impairment non
Cost of sales	-61.2	+0.3		-60.9	2. Others
Gross profit	64.3	+0.3		64.6	Environmental costs non
Operating expenses	-38.0	+0.0		-37.9	
Marketing and distribution	-15.4			-15.4	Core net income
Research and development	-19.3	+0.0		-19.2	attributable to Chugai
General and administration	-3.3			-3.3	shareholders 18.7
Operating profit	26.3	+0.3		26.7	
Financing costs	-0.0			-0.0	(Millions of shares)
Other financial income (expense)	-0.3			-0.3	Weighted average number
Other expenses	-1.1			-1.1	of shares and equity securities in issue used to calculate
Profit before taxes	25.0	+0.3		25.3	diluted earnings per share
Income taxes	-6.2	-0.1		-6.3	547
Net income	18.7	+0.2		18.9	
Chugai shareholders	18.5	+0.2		18.7	(JPY)
Non-controlling interests	0.2			0.2	Core EPS 34.22

Year on Year (Core)

Financial Overview Jan - Mar

(Billions of JPY)	2010 Jan - N vs. F		201 Jan - N vs. F		Grow	rth
Revenues	119.9		125.5		+5.6	+4.7%
Sales	115.6		118.1		+2.5	+2.2%
excl. Tamiflu	108.6		110.8		+2.2	+2.0%
Domestic	87.8		85.1		-2.7	-3.1%
Export to Roche	16.5		21.3		+4.8	+29.1%
Other overseas	4.3		4.3		0.0	0.0%
Tamiflu	7.0		7.4		+0.4	+5.7%
Ordinary	7.0		6.1		-0.9	-12.9%
Govt. stockpiles, etc.	0.0		1.3		+1.3	-
Royalties and other operating income	4.3		7.3		+3.0	+69.8%
Cost of sales	-60.9	50.8%	-60.9	48.5%	+0.0	0.0%
Gross profit	59.0	49.2%	64.6	51.5%	+5.6	+9.5%
Operating expenses	-38.6	32.2%	-37.9	30.2%	+0.7	-1.8%
Operating profit	20.4	17.0%	26.7	21.3%	+6.3	+30.9%
Financing costs	-0.0		-0.0		0.0	0.0%
Other financial income (expense)	0.1		-0.3		-0.4	-
Other Expenses	-		-1.1		-1.1	-
Income taxes	-5.6		-6.3		-0.7	+12.5%
Net income	14.9	12.4%	18.9	15.1%	+4.0	+26.8%
EPS (JPY)	26.94		34.22		+7.28	+27.0%



(Billions of JPY)

Royalties and other operating income	+3.0
Increase in milestone income	
Other financial income (expense)	-0.4
Exchange gains/losses	-0.6
Gains/Losses on derivatives (Gains/Losses on foreign exchange forward contracts)	+0.2
Other Expenses	-1.1
Adjustment from transfer pricing taxation	

Cost of sales ratio vs. Sales

2016 Jan – Mar	2017 Jan – Mar
52.7%	51.6%

Market average exchange rate (JPY)

	2016 Jan – Mar	2017 Jan - Mar
1 CHF	116.14	113.21
1 EUR	127.29	121.09
1 USD	115.43	113.69
1 SGD	82.22	80.25

Year on Year

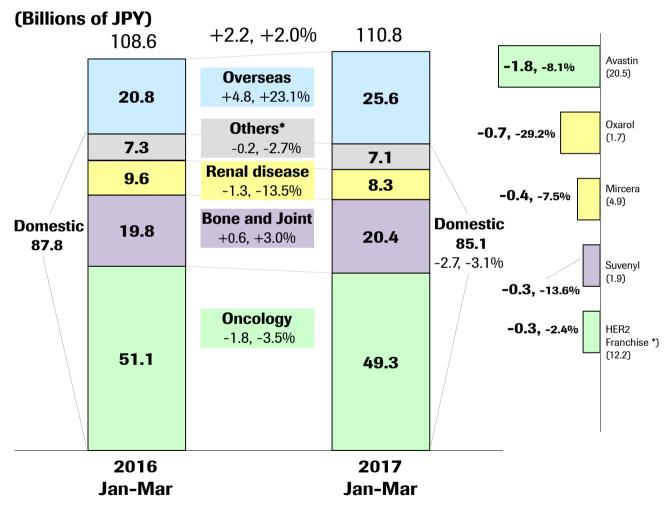
FY2017 1Q Consolidated Financial Overview

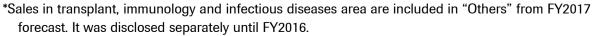
Sales (excl. Tamiflu) Jan - Mar

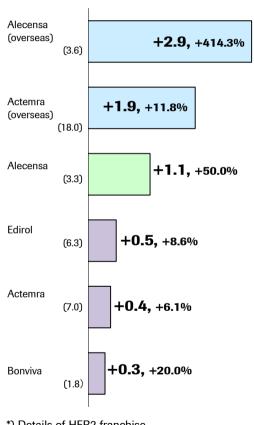


Sales by Disease Area. Year on Year Comparisons

Sales by Products, Year on Year Changes







*) Details of HER2 franchise

Herceptin (7.5)	-0.3, -3.8%
Perjeta (2.9)	+0.2 +7.4%
Kadcyla (1.8)	-0.1 -5.3%

(): FY2017 Actual

%: Year-on-year percentage change

Tamiflu Sales Trends



	Fiscal Term Sales											
(Billions of JPY)	FY2	012	FY2	013	FY2	014	FY2	015	FY2	016	F	Y2017
	Jan-Jun	Jul-Dec	Jan-Jun	Jul-Dec	Jan-Jun	Jul-Dec	Jan-Jun	Jul-Dec	Jan-Jun	Jul-Dec	Ja	n-Mar
	7.8											
		2.4	8.2									
				1.9	7.0							
Ordinary						5.8	6.7					
								1.5	7.3			
										4.7		6.1
	10.2	(+4.8)	10.1	(-0.1)	12.9	(+2.8)	8.2	(-4.7)	12.0	(+3.8)	6.1	(-0.9)
Govt. Stockpiles	0.4	1.5	0.8	0.1	0.1	0.1	0.0	0.0	0.0	1.5		1.3
etc.	1.9	(-1.4)	0.9	(-1.0)	0.2	(-0.7)	0.0	(-0.2)	1.5	(+1.5)	1.3	(+1.3)
	8.1	3.9	9.0	2.0	7.1	5.9	6.7	1.5	7.3	6.2		7.4
Total												
	12.0	(+3.3)	11.0	(-1.0)	13.0	(+2.0)	8.2	(-4.8)	13.5	(+5.3)	7.4	(+0.4)

Season					
(from the second half of FY to the first half of the next FY)					
2011	9.1				
2012	10.6				
2013	9.0				
2014	12.6				
2015	8.7				
2016*	10.8				

* From Jul. 2016 to Mar. 2017

() Year on year

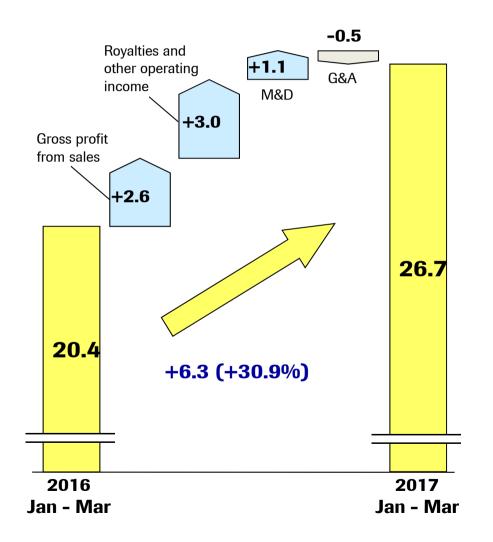
Year on Year (Core)

Operating Profit Jan - Mar



Roche A member of the Roche group

(Billion	of JPY)
----------	--------	---



(Billions of JPY)	2016 Jan - Mar	2017 Jan - Mar	Growth
Revenues	119.9	125.5	+5.6
Cost of sales	-60.9	-60.9	0.0
Gross profit	59.0	64.6	+5.6
of which Sales	54.7	57.3	+2.6
Royalties, etc.	4.3	7.3	+3.0
Marketing and distribution	-16.5	-15.4	+1.1
Research and development	-19.2	-19.2	0.0
General and administration	-2.8	-3.3	-0.5
Operating profit	20.4	26.7	+6.3

Increase in gross profit from sales

+2.6

Increase of export to Roche and improvement of Cost of sales ratio to sales

Increase in royalties and other operating income +3.0

Decrease in marketing and distribution expenses +1.1

Temporary increase of expenses in 1Q 2016, etc.

Increase in general and administration expenses, etc. -0.5

Corporate enterprise tax (pro forma standard taxation)

increase due to tax reform, etc.

vs. Forecast (Core)

Financial Progress Jan – Mar



(Billions of JPY)	Actual	2016		
(Simono di Si Ty	2017 Jan - Mar	2017 Jan - Dec	Progress	Progress*
Revenues	125.5	520.5	24.1%	24.4%
Sales	118.1	490.4	24.1%	24.5%
excl. Tamiflu	110.8	482.2	23.0%	23.6%
Domestic	85.1	393.9	21.6%	23.1%
Export to Roche	21.3	67.4	31.6%	26.3%
Other overseas	4.3	20.9	20.6%	25.6%
Tamiflu	7.4	8.2	90.2%	51.9%
Royalties and other operating income	7.3	30.0	24.3%	22.5%
Cost of sales	-60.9	-252.0	24.2%	24.7%
Gross profit	64.6	268.5	24.1%	24.1%
Operating expenses	-37.9	-176.5	21.5%	23.5%
Operating profit	26.7	92.0	29.0%	25.3%
EPS (JPY)	34.22	124.11	27.6%	26.3%

^{*} Jan - Mar progress versus Jan - Dec

Cost of sales ratio vs. Sales

2017	2017
Jan – Mar	Jan - Dec
Actual	Forecast
51.6%	51.4%

Exchange rate (JPY)

	2017	2017
	Jan – Mar	Jan - Dec
	Actual *	Assumption
1CHF	113.21	106.00
1EUR	121.09	122.00
1USD	113.69	115.00
1SGD	80.25	80.00

^{*} Market average exchange rate for the period of Jan – Mar.

vs. Forecast (Core)

FY2017 1Q Consolidated Financial Overview

CHUGAI

Roche A member of the Roche group

Sales Progress (excl. Tamiflu) Jan - Mar

	Actual	Forec	cast	2016
(Billions of JPY)	2017 Jan - Mar	2017 Jan - Dec	Progress	Progress*
Sales excl. Tamiflu	110.8	482.2	23.0%	23.6%
Domestic	85.1	393.9	21.6%	23.1%
Oncology	49.3	230.0	21.4%	23.2%
Avastin	20.5	92.7	22.1%	24.2%
HER2 Franchise	12.2	57.5	21.2%	23.2%
Herceptin	7.5	35.1	21.4%	22.9%
Perjeta	2.9	12.9	22.5%	22.7%
Kadcyla	1.8	9.4	19.1%	22.9%
Rituxan	7.0	34.0	20.6%	22.4%
Alecensa	3.3	15.9	20.8%	18.5%
Xeloda	2.8	13.7	20.4%	23.6%
Tarceva	2.4	11.3	21.2%	21.7%
Zelboraf	0.0	0.4	-	25.0%
Bone and Joint	20.4	94.5	21.6%	23.0%
Actemra	7.0	32.3	21.7%	21.9%
Edirol	6.3	29.5	21.4%	21.7%
Bonviva	1.8	9.2	19.6%	20.5%
Suvenyl	1.9	9.2	20.7%	23.7%

	Actual Fored		cast	2016
(Billions of JPY)	2017	2017	Progress	Progress*
	Jan - Mar	Jan - Dec	Piogress	riogiess
Renal	8.3	39.0	21.3%	23.4%
Mircera	4.9	25.0	19.6%	21.9%
Oxarol	1.7	6.8	25.0%	26.4%
Others	7.1	30.3	23.4%	22.7%
CellCept	1.9	9.0	21.1%	21.5%
Overseas	25.6	88.4	29.0%	26.2%
Actemra	18.0	59.4	30.3%	26.7%
Export to Roche	17.7	58.0	30.5%	26.7%
Neutrogin	2.9	11.6	25.0%	25.4%
Alecensa	3.6	9.5	37.9 %	18.9%

^{*} Jan - Mar progress versus Jan - Dec.

vs. Forecast (Core)

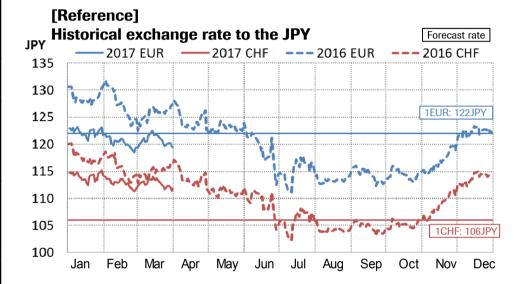
Impact from Foreign Exchange

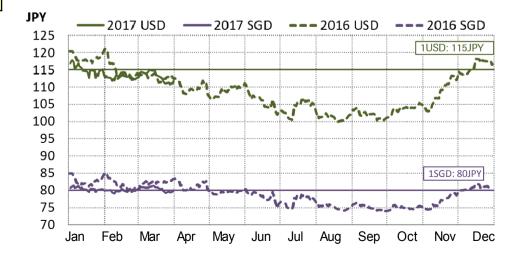


(Billions of JPY)	FX impact Jan – Mar 2017 (FX impact vs. Assumption)		
	+0.0		
Revenues	Sales -0.0 Royalties and other +0.0 operating income		
Cost of sales Operating expenses	Cost of sales -0.1 Expenses -0.1		
Operating profit	-0.2		

Actual / Forecast rate* (JPY)	2016 Jan - Mar Actual	2017 Jan -Dec Assumption	2017 Jan - Mar Actual
1CHF	116.14	106.00	113.21
1EUR	127.29	122.00	121.09
1USD	115.43	115.00	113.69
1SGD	82.22	80.00	80.25

^{*} Actual: market average exchange rate for the period of Jan - Mar







CHUGAI PHARMACEUTICAL CO., LTD.
Department Manager of
Business Assessment Dept.,
Project & Lifecycle Management Unit
Shinichiro lida
April 25, 2017

Projects under Development (1) (as of Apr. 25, 2017)



P	Phase I	Phase II	Pha	se III	Filed
- solid tu RG7596 polatuz - NHL RG7604 - solid tu RG7440 - solid tu Concology GC33 (F / codritu - HCC*	zumab vedotin 24 / taselisib tumors 30 / ipatasertib tumors (RG7686) tuzumab 44 (overseas) tumors		RG1273 / Perjeta - breast cancer (adjuvant) - gastric cancer RG3502 / Kadcyla - breast cancer (adjuvant) GA101 (RG7159) / obinutuzumab - indolent NHL RG435 / Avastin - RCC	RG7446 / atezolizumab - NSCLC (adjuvant) - SCLC - urothelial carcinoma - MIUC (adjuvant) - RCC - RCC (adjuvant) - breast cancer - ovarian cancer★ - prostate cancer★	RG7446 / atezolizumab - NSCLC ★ AF802 (RG7853) / Alecensa (overseas) - NSCLC [1L] ★

In principle, completion of first dose is regarded as the start of clinical studies in each phase.

NHL: non-Hodgkin's lymphoma HCC: hepatocellular carcinoma NSCLC: non-small cell lung cancer SCLC: small cell lung cancer

MIUC: muscle invasive urothelial carcinoma

RCC: renal cell carcinoma

Letters in orange: in-house projects

★: Projects with advances in stages since Feb. 1, 2017

★: Multinational study managed by Chugai

Projects under Development (2) (as of Apr. 25, 2017)



	Phase I	Phase II	Phase III	Filed
Bone & Joint			ED-71 / Edirol (China) - osteoporosis	
Renal	EOS789 (Japan / overseas) - hyperphosphatemia			
Autoimmune			MRA / Actemra - systemic sclerosis SA237 / RG6168	MRA / Actemra - large-vessel vasculitis - giant cell arteritis
			- neuromyelitis optica★	
ONIC	RG7916 - spinal muscular atrophy		RG1450 / gantenerumab - Alzheimer's disease	
CNS			RG7412 / crenezumab - Alzheimer's disease★	
	PCO371 (overseas) - hypoparathyroidism	RG3637 / lebrikizumab - IPF	ACE910 (RG6013) / emicizumab	
Others		CIM331 / nemolizumab - atopic dermatitis* ★ - pruritus in dialysis patients	hemophilia A (inhibitor)hemophilia A (non-inhibitor)	
		- gout SKY59 (RG6107) - paroxysmal nocturnal hemoglobinuria (PI/II)	Letters in orange: in-house projects ★: Projects with advances in stages since Feb. 1, 2 ★: Multinational study managed by Chugai	

Development Status (1)





AF802 / Alecensa®

ALK positive NSCLC [post-crizotinib]
Approved in February 2017 (EU, Taiwan)
ALK positive NSCLC [1st line]
Filed for marketing approval in March 2017 (overseas)



RG7446 / atezolizumab

NSCLC Filed for marketing approval in February 2017

Ovarian cancer Started global Phase 3 study in March 2017

Prostate cancer (castration-resistant)

Started global Phase 3 study in March 2017

Development Status (2)





EOS789

Hyperphosphatemia
Started overseas Phase 1 study in February 2017



RG7412 / crenezumab

Alzheimer's disease Started global Phase 3 study in March 2017



RG435 / Avastin®

Malignant pleural mesothelioma

Development discontinued

Other Progress





Copegus[®]

Chronic hepatitis C or compensated cirrhosis related to hepatitis C except for serogroup 1

Approved in March 2017



Tamiflu®

Additional dosage and administration for newborns and infants with influenza

Approved in March 2017 (public knowledge-based application)



Alaglio®

Photodynamic diagnosis for TURBT¹

In-licensed exclusive rights for marketing in Japan from SBI Pharmaceuticals in March 2017



Anti-dengue antibody project [Joint development with A*STAR²]

Selected as Grant Recipient by the GHIT Fund³

in March 2017

- 1: transurethral resection of bladder tumor
- 2: the Agency for Science, Technology and Research, Singapore
- 3: the Global Health Innovative Technology Fund

Results of Clinical Trials





AF802 / Alecensa® NSCLC 1st line

Primary endpoint was achieved in global Phase 3 study (ALEX)

Statistically significant improvement in overall survival versus crizotinib



RG1273 / Perjeta[®] Breast cancer (adjuvant)

Primary endpoint was achieved in global Phase 3 study (APHINITY)

 Statistically significant reduction in the risk of recurrence of invasive disease or death versus postoperative adjuvant treatment with the combination of Herceptin[®] and chemotherapy



ACE910 / emicizumab Hemophilia A (children with inhibitor)

Interim results from global Phase 3 study (HAVEN 2) was announced

 Clinically meaningful reduction in the number of bleeds after a median of 12 weeks of treatment

Conference / Publication





Results from global Phase 2 study

- The New England Journal of Medicine Online
 - Published the safety and efficacy at 12 weeks in March 2017
- The American Academy of Dermatology
 - Presented the safety and efficacy from extension at 52 weeks in March 2017



AF802 / Alecensa® NSCLC 1st line

Results from the overseas Phase 3 study (ALEX) will be presented at The American Society of Clinical Oncology meeting in June



ACE910 / emicizumab Hemophilia A [inhibitor]

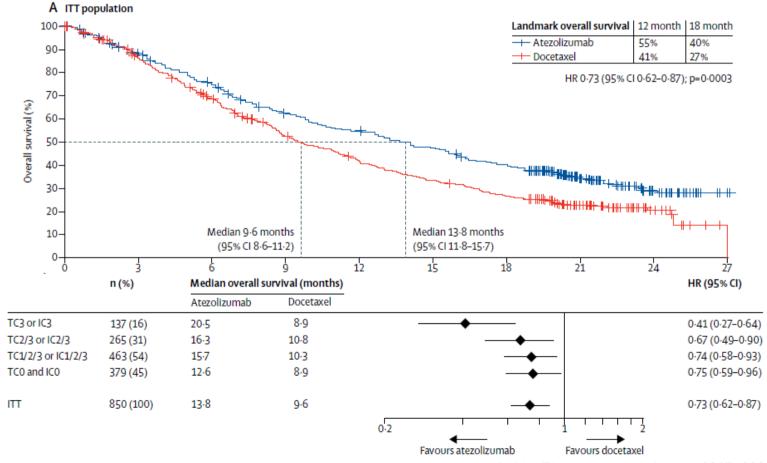
Results from the global Phase 3 study (HAVEN 1) will be presented at The International Society on Thrombosis and Haemostasis meeting in July

Innovation all for the patients



Atezolizumab OAK trial

- Atezolizumab showed statistically significant improvement in overall survival compared with docetaxel regardless of PD-L1 status
- Adverse events were consistent with those previously observed



IBI 18

Projected Submissions (Post PoC NMEs and Products)



* Development out-licensed to

- Galderma (overseas)

- Maruho (Japan)

Filed **ACTEMRA** atezolizumab (MRA) (RG7446) **Giant Cell Arteritis** NSCLC (overseas) **ACTEMRA ALECENSA** (AF802/RG7853) (MRA) Large-Vessel NSCLC[1L] Vasculitis (overseas)

emicizumab

Hemophilia A

atezolizumab

(inhibitor)

(RG7446)

Urothelial

Carcinoma

obinutuzumab

Indolent NHL

Breast Cancer

PERJETA

(RG1273)

(adjuvant)

(GA101/RG7159)

(ACE910/RG6013)



NHL: non-Hodgkin's lymphoma NSCLC: non-small cell lung cancer SCLC: small cell lung cancer RCC: renal cell carcinoma

MIUC: muscle invasive urothelial carcinoma

atezolizumab

2019

(RG7446)

SCLC

IPF: idiopathic pulmonary fibrosis

emicizumab atezolizumab (ACE910/RG6013) (RG7446) Hemophilia A **Breast Cancer** (non-inhibitor) atezolizumab SA237 / RG6168 (RG7446) Neuromyelitis RCC Optica **PERJETA ACTEMRA** (RG1273) (MRA) **Gastric Cancer** Systemic Sclerosis Edirol **AVASTIN** (ED-71) (RG435) Osteoporosis RCC (China)

atezolizumab (RG7446) **Prostate Cancer** atezolizumab nemolizumab (RG7446) (CIM331) **Ovarian Cancer Atopic Dermatitis*** nemolizumab atezolizumab (CIM331) (RG7446) Pruritus in **RCC** (adjuvant) **Dialysis Patients** lebrikizumab atezolizumab (RG7446) (RG3637) MIUC (adjuvant) **İPF** crenezumab atezolizumab (RG7412) (RG7446) Alzheimer's **NSCLC** (adjuvant) **Disease** gantenerumab **KADCYLA** (RG1450) (RG3502) **Breast Cancer** Alzheimer's (adiuvant) Disease

2017 2018

2020 and beyond

Contacts: Corporate Communications Dept.

Media Relations Group

Tel: +81 (0)3-3273-0881 Fax: +81 (0)3-3281-6607

e-mail: pr@chugai-pharm.co.jp

Koki Harada, Hiroshi Araki, Sachiyo Yoshimura, Chisato Miyoshi, Yayoi Yamada

Investor Relations Group

Tel: +81 (0)3-3273-0554 Fax: +81 (0)3-3281-6607

e-mail: ir@chugai-pharm.co.jp

Toshiya Sasai, Takayuki Sakurai, Tomoko Shimizu, Tomoyuki Shimamura